









Content

1.	Overview	Page	3
2.	Account Creation	Page	4
3.	Course Enrolment	Page	5
4.	Login Page	Page	7
5.	Launch Content of the Course	Page	8
6.	Navigate the eCourse	Page	9
7.	Exit the eCourse	Page	10
8.	Resume to the eCourse	Page	11
9.	Complete the eCourse	Page	12
10.	Check Course Completion	Page	13
11.	Support	Page	14





Overview

- This is the RA13 Grandfathering Training Programme.
- Upon completion of the RA13 Grandfathering Training Programme, eligible individual practitioners are exempted from taking the local regulatory framework paper (LRP) for RA 13.
- For this training, you are required to:
 - Read the study materials: Slides, and supplementary materials (if any).
 - Complete all parts of the eCourse and successfully pass the post-course assessments by achieving the required passing score.
- There are also recommended reading materials as below:

Parts	Reading materials
Part 1: Overview of the Legal and Regulatory Framework for Securities and Futures Industry	Study Manual for Licensing Examination Paper 1
Part 2: RA 13 Specific Regulations	 Extracts from Modified Study Manual of LE Paper 6 Topics 1 & 2 Trust Training Certificate Course (version 2.0) Unit 5 Module 9
Part 3: SFC-authorised CIS and the relevant Product Codes	 Extracts from Modified Study Manual of LE Paper 6 Topic 3 Extracts from the Trust Training Certificate Course (version 2.0) Unit 20 - Authorised CIS and related Product Code (Grandfathered version)

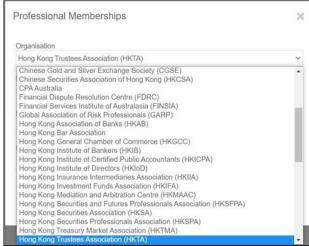




Account Creation

- If you are an LE exam candidate who enrolled in the exam between 1 January 2015 and 27 September 2017, or if you are an active individual member, please activate your previous account.
- For new users, please create your personal account on our Online Portal.
- Please visit the <u>Account Creation Video</u> for further instructions on account creation and activation.
- For HKTA members, please remember to update the "**Professional Memberships**" under PROFILE on Online Portal to enrol the eCourse at a discounted price.





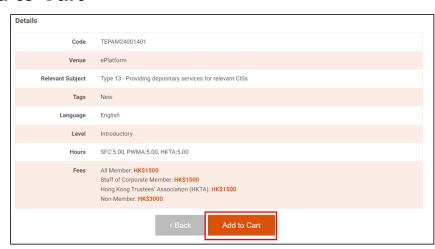




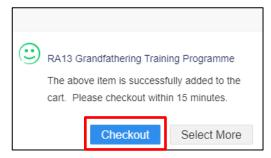
Course Enrolment

- Go to the RA13 Grandfathering Training Programme course page
- Click "APPLY ONLINE" and then click on "Add to Cart"





Login to the Online Portal and checkout within 15 minutes

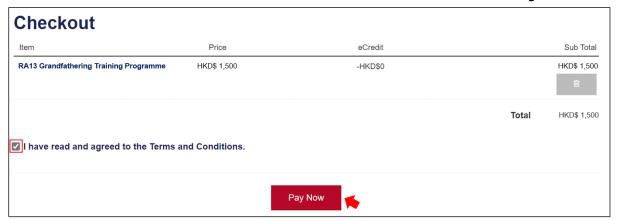






Course Enrolment (con't)

 Make sure the course name and price are accurate, read the Terms and Conditions, then tick the checkbox and click "Pay Now".



 After completing the enrolment, please click on "CPT/Non-CPT Activity" under the "UPCOMING ACTIVITY" tab to launch the enrolled course.

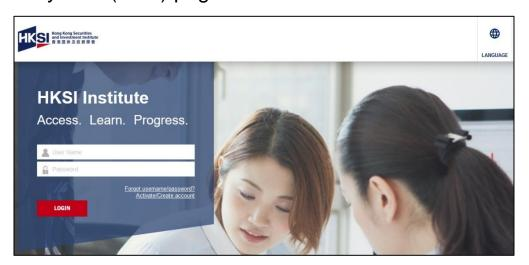






Login Page

- Login to the HKSI Institute Online Portal: https://login.hksi.org/login by using your own username and password.
- Click on "CPT/Non-CPT Activity" under UPCOMING ACTIVITY tab.
- Click the "Launch Online" button and you will be redirected to the Learning Management System (LMS) page.



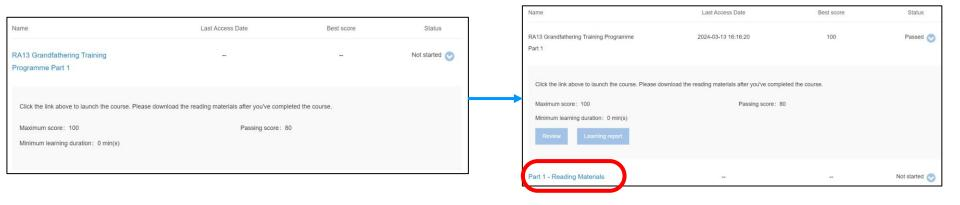






Launch Content of the Course

- The course consists of three parts:
 - Part 1: Overview of the Legal and Regulatory Framework for Securities and Futures Industry (2 hours)
 - Part 2: RA 13 Specific Regulations (1.5 hours)
 - Part 3: SFC-authorised Collective Investment Schemes and the relevant Product Codes (1.5 hours)
- After completing each part of the course and pass the assessment, download the additional reading materials on LMS:

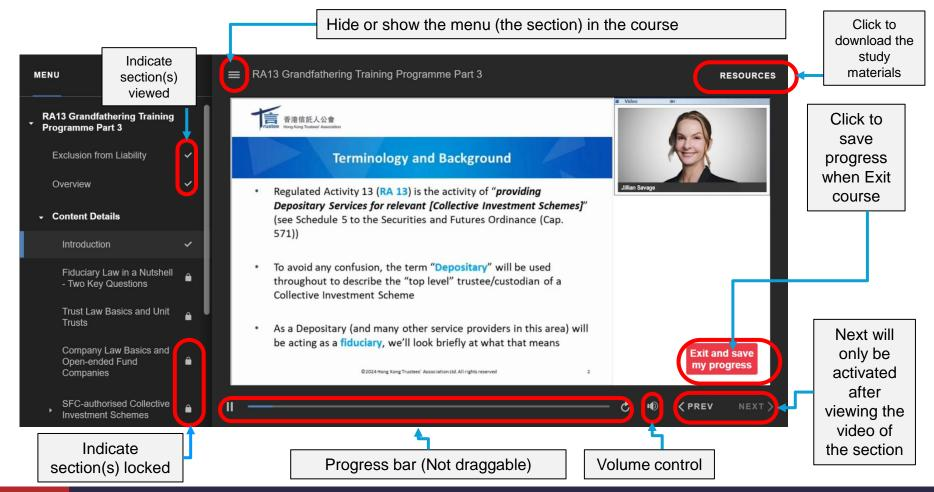






Navigate the eCourse

 You must go through the part(s) in sequence and cannot skip any part of the video if you view the course for the first time.






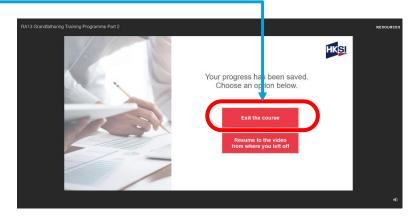


Exit the eCourse

 If you wish to exit anytime while completing the course, follow the steps below and your progress will be saved.



Click "Exit and save my progress", then click "Exit the course







Resume to the eCourse

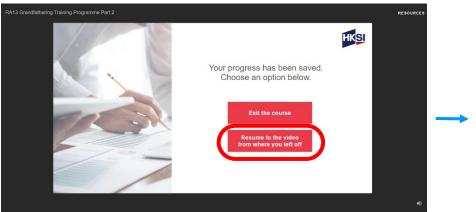
1. Click on the course name.




2. Locate the "Resume" button and click it.



3.Click the "Resume to the video from where you left off" button to continue your course.



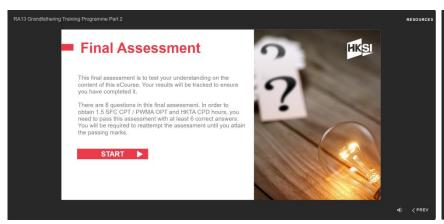


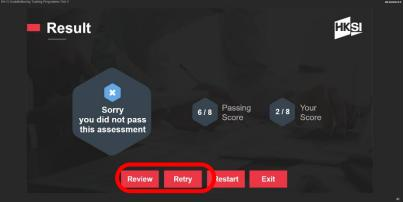




Complete the eCourse

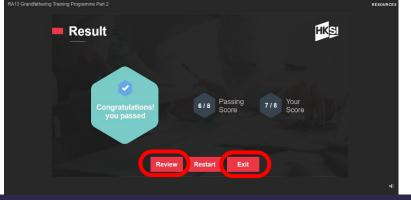
- After viewing all videos, you must complete a final assessment. To complete the course, you
 must achieve an 80% passing score on Part 1 and a 75% passing score on both Part 2
 and Part 3.
- You have unlimited attempts in the assessment until you pass it.





If you did not pass the assessment, you can either "Review" the questions and answers or "Retry" the test.

If you pass the assessment, you can either "Exit" or "Review" your assessment result.

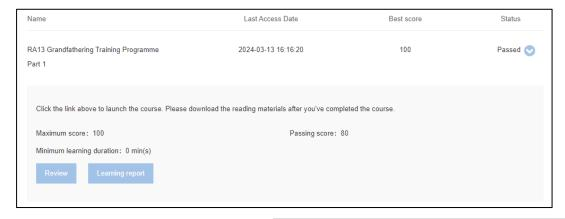






Check Course Completion

- Under "Content", you will see the Status as "Passed".
- In addition, you can go to "My status", the progress bar will be filled and there is a in the last column to indicate your completion.









Support

When you encounter technical problems or if you have enquiries, please contact HKSI Institute at:

Tel: +852 3120 6100 (Education & Development Department)

